

Spring GECO 2021 Level B class Unit 4, Day 2

AGENDA

- 1. Review from last week
- 2. Prepositions
 - + What are "prepositions"?
- 3. Useful Phrases
- 4. Giving Directions
- 5. Closing



1) How do you ask for directions?

+ You are traveling in France, but <u>you are</u> struggling to find a hotel.



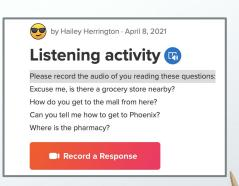
1) How do you ask for directions?

+ You are visiting your friend in Spokane, and you want to visit Riverfront Park.



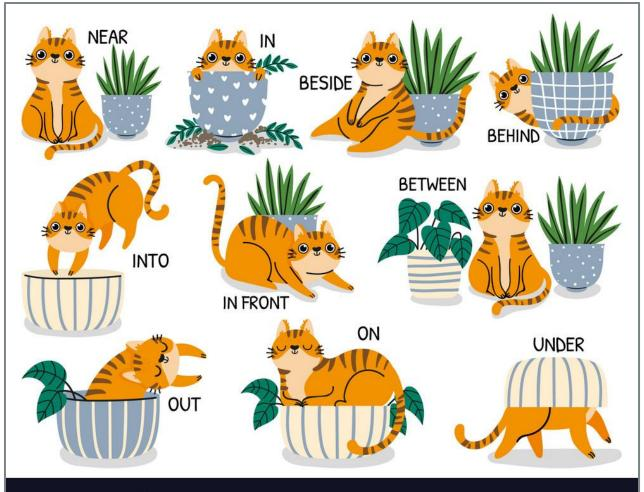
2) Homework Check-in

+ How was the homework?
https://flipgrid.com/e06c3491



+ Do you have any questions about the homework?





Vector**Stock**®

WHAT IS "PREPOSITIONS"?

- + He is sitting on the chair.
- + She lives <u>near</u> her workplace.
- + Our house is in front of the school.

Have you seen those prepositions?

What prepositions do you use?

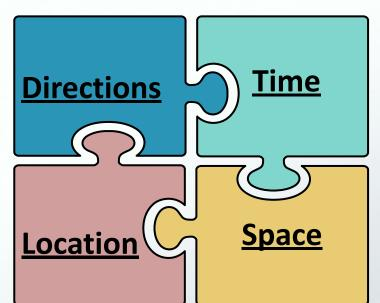
WHAT ARE "PREPOSITIONS"?

Look at the sky!

I'm on my way!

He took a nap <u>in</u> a car.

Daisuke is <u>from</u> Japan.

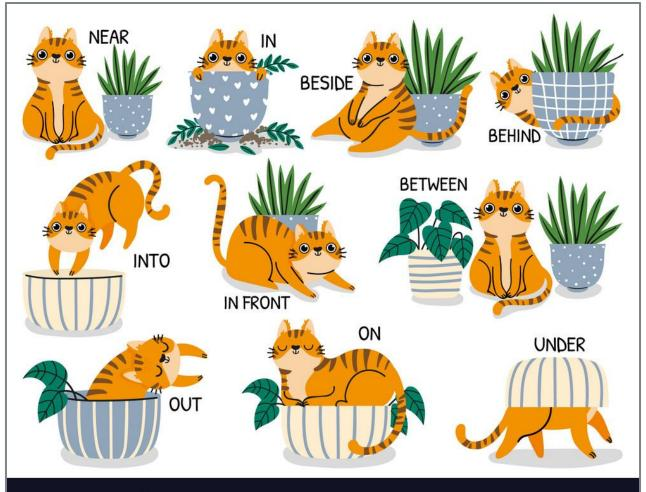


I woke up <u>at</u> 6:00 am.

We will have summer GECO <u>in</u> July.

A dog stays <u>under</u> the table.

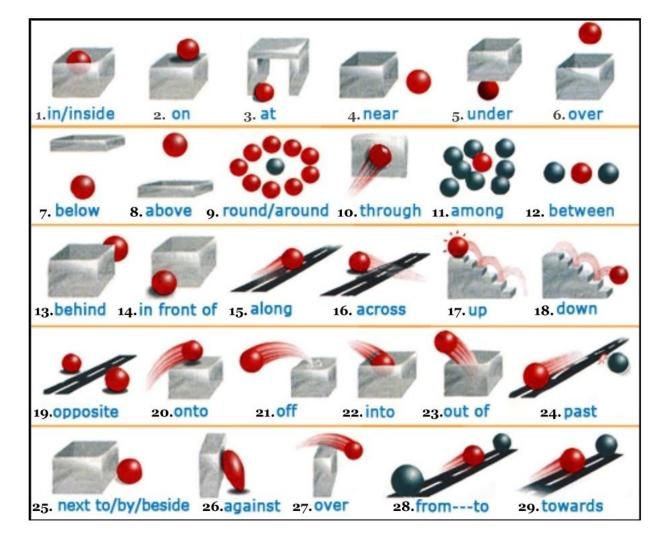
She was standing behind you



Vector**Stock**®

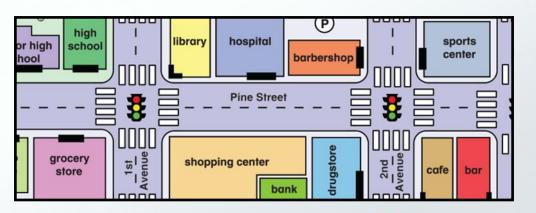
SOME COMMON PREPOSITIONS				
PLACE /Location	POSITION /Space	DIRECTION	TIME	OTHER
above across along among at away from behind below beside between	beyond by down from in in front of inside into near off	on opposite out (of) outside over around through to towards under up	after before at by for during from in	except as like about with without by for

- 65



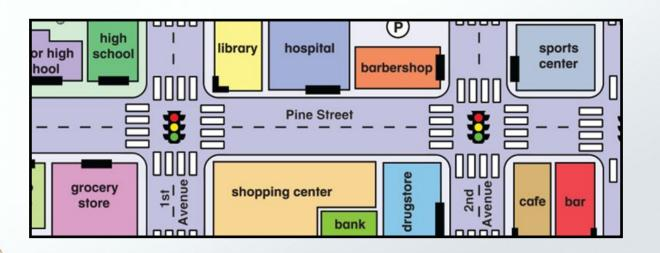
PRACTICE 1: WHERE ARE THE BUILDINGS?

- Tell me the location of the buildings!
- Type your answer in the chat box!

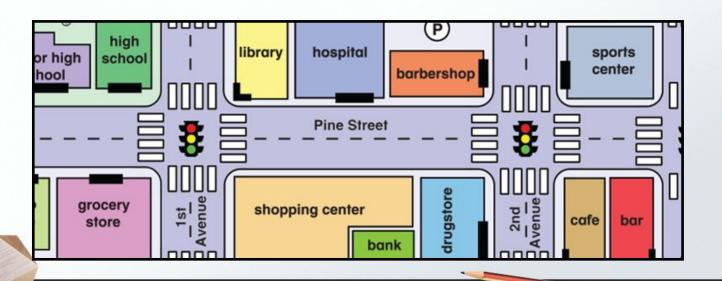


1. The <u>library</u> is (

) the hospital.

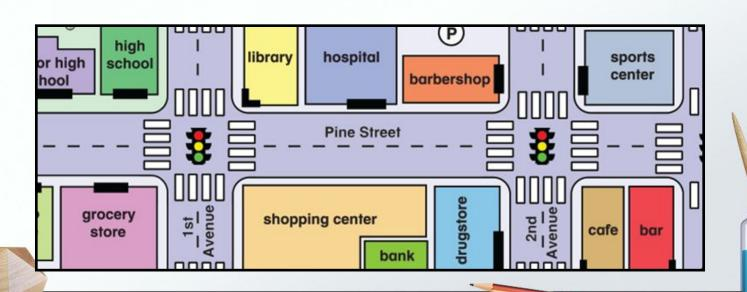


2. The shopping center is () Pine Street.



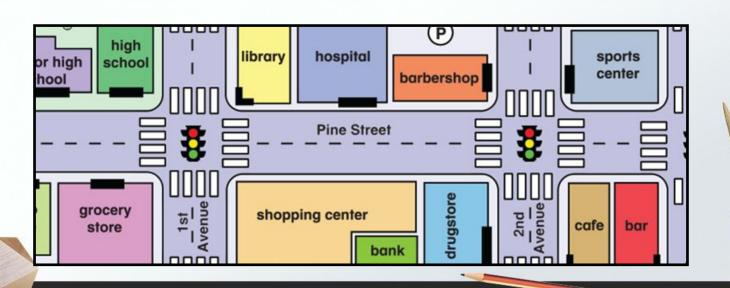
3. The barbershop is (

) the drugstore.



drug store.

4. The bank is () the shopping center and



PRACTICE 2: CLOZE ACTIVITY

- + You will work in the BRs!
- + Fill in the blank with prepositions!
 - + https://learningapps.org/watch?v=pfys5ufza21
- + Share your answers when you finish!



3. Useful Phrases for giving directions

- + Go straight on...
- + Walk straight on ...
- + Turn / "take a" right ...
- + Turn / "take a" left ...







USEFUL PHRASES FOR GIVING DIRECTIONS

+ You will take a right (

) the bank.

+ You will turn left (

) Hamilton street.

Do you use "on" or "at"?


- + Turn right/ take a right at + object/ place
- + Turn right/ take a left on + street

USEFUL PHRASES FOR GIVING DIRECTIONS

+ You will <u>walk across</u> the street.



+ Turn around here.



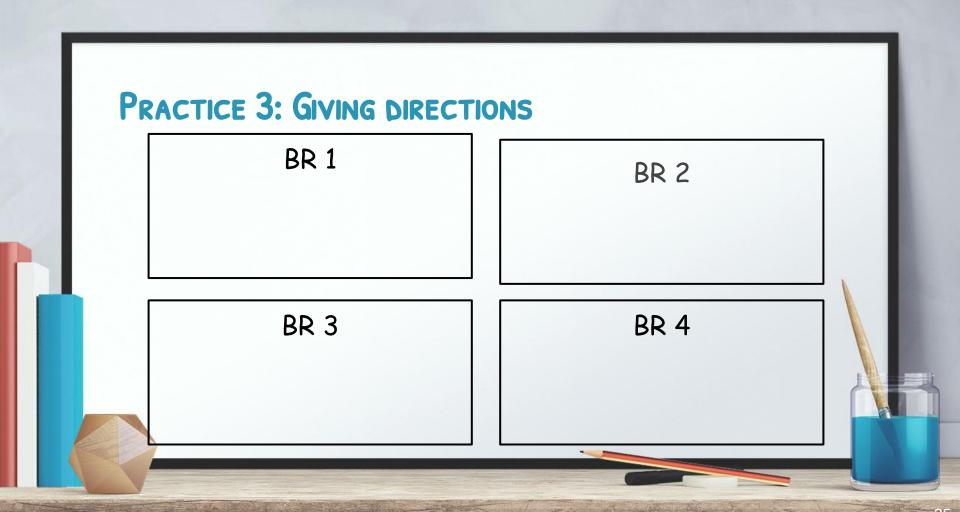
PRACTICE 3: GIVING DIRECTIONS

- + You will work in the BRs.
- + One student will ask you for directions.
- + Another student will give them directions.

Try to use prepositions!!!!

+ You have three maps on your worksheet!





HOMEWORK

- + We will use <u>Flipgrid</u> to record your speaking!!
- + Giving Directions from your home to the nearest grocery store.
- + link: https://flipgrid.com/00a 6399a



WE fINISHED OUR ALL UNITS IN SPRING GECO!!!

- + SUMMER GECO INFORMATION
 - https://forms.gle/Cmvhd85p1rFbjTht7
- + Course Evaluation
 - https://forms.gle/NWjcuAoMLHZGKRGQ9
- + NEXT WEEK...





Do you have any questions?
We will see you next week!!!



